PVS 185, 600, 1200, 1800, 2700 Series

Portable Purification Systems



PRINCIPLES OF OPERATION

Contaminated oil is drawn into the Parker Portable Purification System by a vacuum of 846.5 millibars (25 ln/Hg). The oil passes through the in-line low watt density heater where the oil is heated to an optimum temperature of 66°C (150°F).

The oil then enters the distillation column where it is exposed to the vacuum through the use of special dispersal elements. This increases the exposed surface area of the oil and converts the water to vapour form, which is then drawn through the condenser by the vacuum pump.

The water-free oil falls to the bottom of the column and is removed by a heavy duty lube oil pump. This pump forces the dry oil though a final particulate removal filter. Clean oil passes out of the unit, back to the reservoir – and into the system.

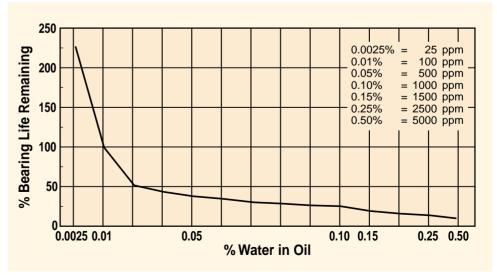
Water is one of the most common contaminants in a fluid system and one of the most damaging. When water contaminates a system, it can cause serious problems such as:

- Corrosion by etching metal
- Fluid breakdown, reduction of lubricating properties, additive precipitation, and oil oxidation
- Reduced dielectric strength
- Abrasive wear in hydraulic components

TYPICAL SATURATION POINTS				
Fluid Type	PPM	%		
Hydraulic Fluid	300	.03		
Lubrication Fluid	400	.04		
Transformer Fluid	50	.005		

Free water occurs when oil becomes saturated and cannot hold any more water. This water is usually seen as cloudy oil or puddles of water at the bottom of an oil reservoir. Water which is absorbed into the oil is called dissolved water. At higher temperatures, oil has the ability to hold more water in the dissolved stage due to the expansion of oil molecules. As the oil cools, this ability reverses and free water will appear where not visible before. In addition to temperature, fluid type also determines the saturation point for your system (see chart above).

Effect Of Water In Oil On Bearing Life



Effect of water in oil on bearing life (based on 100% life at .01% water in oil).

Reference: "Machine Design" July 86, "How Dirt And Water Effect Bearing Life" by Timken Bearing Co.

APPLICATIONS FOR PVS PORTABLE PURIFICATION SYSTEMS

- Paper Mills
- Dryer Lubrication
- Hydraulic
- Compressor Lubrication
- Calendars
- Steel Mills
- Bearing Lubrication
- Continuous Casters
- Press Roll Lubrication
- Power Generation
- Turbine Oil
- Transformer Oil
- EHC Systems
- Industrial/Aerospace
- Test Stands
- Machine Tools



Features	Advantages	Benefits
Condensate holding tank	Captures removed water/solvents Large enough to provide long service interval	Eliminate potential hazard of exhausting to atmosphere Reduced maintenance costs
Compact size	Smallest envelope in the industry Ease of portability	Fits through doorways and down narrow aisles Increased use
Forklift guides	Provides safe and secure method to lift unit	Employee safety Easily transported
Programmable thermostat	Maintains oil within 0.5°C (0.9°F) Prevents overheating oil	Unattended operation Increases oil life
Automatic operation	Unattended use	Reduced labour costs Increased running time
Reverse pole switch/phase fail	Change motor rotation for different power source locations	Flexibility, less maintenance Prevents incorrect rotation
High temperature safety circuit	Shuts down heater if primary contactors fail Oil can never exceed 121°C (250°F)	Prevents system damage Worker safety
Circuit breakers utilised in electrical panel	No fuses to replace Simple diagnostics	Fewer spare parts, increased uptime Reduced maintenance costs
Available with EPR seals and Stainless Steel	Phosphate ester compatible	Specifically designed for application
Solid state heater contactor	Longer more reliable service life	Reduced downtime

Portable Purification Systems

PVS

Potential Contaminant	PVS Performance
Solid particulate	ISO Cleanliness Code* 14/13/10 Attainable
Water	Removes 100% of free water, 80-90% of dissolved water.
Air	Removes 100% of free air, 90% of dissolved air.
Gases	Removes 100% of free gases, 90% of dissolved gases.

^{*} When utilising 2Q media

PVS (Vacuum Dehydration) Compared to Other Technologies

Centrifuge units – Removes free water only; has difficulty breaking stable emulsions; larger envelope dimensions but lower flows; higher initial and operating costs.

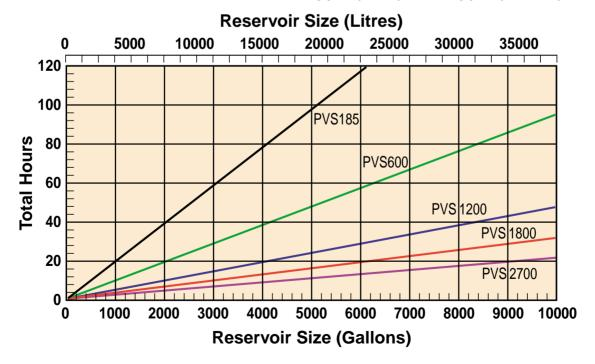
Desiccant units – Have limited water removal capability due to absorbing material; only removes air ingressed particles; expensive compared to the volume of water removed.

Coalescer units – Removes free water only; has difficulty breaking stable emulsions; does not work well in viscous fluids (>23cSt); much larger in size compared to PVS.

TYPICAL PERFORMANCE

Tank Size	227 Litres (60 USG)
Run Time	62 Minutes
Parker Model	PVS 600
Water Content (ppm)	Start: 10,000 PPM (1.0%)
	Stop: 50 PPM (0.005%)
Contamination Level	Start:ISO 21/18/16
	Stop:ISO 16/14/11
START	STOP

Estimated Water Removal Time 5000 ppm (0.5%) to 150 ppm (0.015%)



SPECIFICATION

Flow Rate:

19 I/min (5 USGM)

Height:

1524mm (60")

Width:

635mm (25")

Length:

914mm (36")

Weight:

227.3 Kg (500 lbs)

Seal Material:

Fluorocarbon (EPR opt.)

Condensate Tank:

15.5 ltrs (4.1 gal)

Dispersal Elements:

1

Minimum Operating Capacity:

19 ltrs (5 USG)

Vacuum (max):

846 millibar (25 ln/Hg)

Viscosity (max):

105 cSt (500sus) – Disposable 460 cSt (2150 sus) – Packed Tower

Outlet Pressure (max):

4.1 bar (60 psi)

Ports:

 $^{3}/_{4}$ " JIC (male) inlet

3/4" JIC (male) outlet

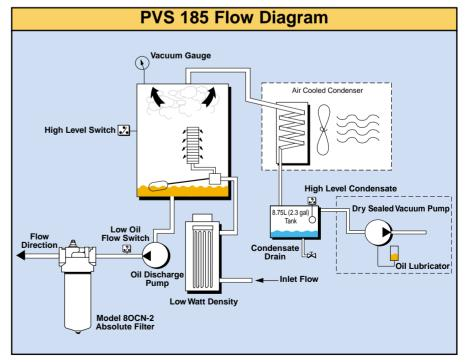
FLA (Full Load Amps):

15-30 amps

(Depending on voltage used)



Replacement Elements PARTICULATE 2Q (2 micron) 932665Q 5Q (5 micron) 932666Q 10Q (10 micron) 932667Q 20Q (20 micron) 929927Q **DISPERSAL** Disposable 933180 (Coalescing) **Packed Tower** 933553 (Cleanable) **ECOGLASS III** 02QE 932665Q 05QE 932666Q **10QE** 932667Q 20QE 929927Q



Portable Purification Systems

PVS 600

SPECIFICATION

Flow Rate:

37.9 I/min (10 USGM)

Height:

1524mm (60")

Width:

635mm (25")

Length:

914mm (36")

Weight:

341 Kg (750 lbs)

Seal Material:

Fluorocarbon (EPR opt.)

Condensate Tank:

15.5 ltrs (4.1 USG)

Dispersal Elements:

2

Minimum Operating Capacity:

22.7 ltrs (6 USG)

Vacuum (max):

846 millibar (25 ln/Hg)

Viscosity (max):

108 cSt (500sus) – Disposable 460 cSt (2150 sus) – Packed Tower

Outlet Pressure (max):

4.1 bar (60 psi)

Ports:

1" JIC (male) inlet

1" JIC (male) outlet

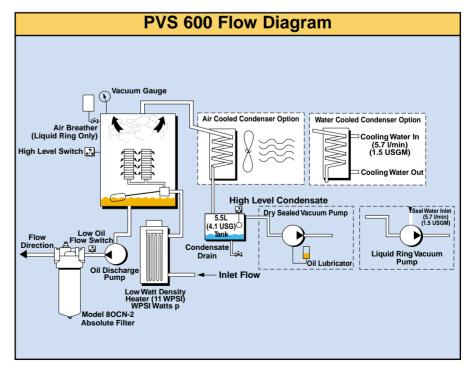
FLA (Full Load Amps):

24-38 amps

(Depending on options & voltages)



Replacement E	lements			
PARTICULA	ATE			
2Q (2 micron) 5Q (5 micron) 10Q (10 micron) 20Q (20 micron)				
DISPERSA	AL			
Disposable (Coalescing)	933180			
Packed Tower (Cleanable)	933553			
ECOGLASS III				
02QE 05QE 10QE 20QE	933734Q 933612Q 933735Q 933736Q			



SPECIFICATION

Flow Rate:

75.7 l/min (20 USGM)

Height:

1651mm (65")

Width:

813mm (32")

Length:

1219mm (48")

Weight:

636 Kg (1400 lbs)

Seal Material:

Fluorocarbon (EPR opt.)

Condensate Tank:

31.4 ltrs (8.3 USG)

Dispersal Elements:

4

Minimum Operating Capacity:

41.6 ltrs (11 USG)

Vacuum (max):

846 millibar (25 ln/Hg)

Viscosity (max):

108 cSt (500sus) – Disposable 460 cSt (2150 sus) – Packed Tower

Outlet Pressure (max):

4.1 bar (60 psi)

Ports:

11/2" NPTF inlet

1" JIC (male) outlet

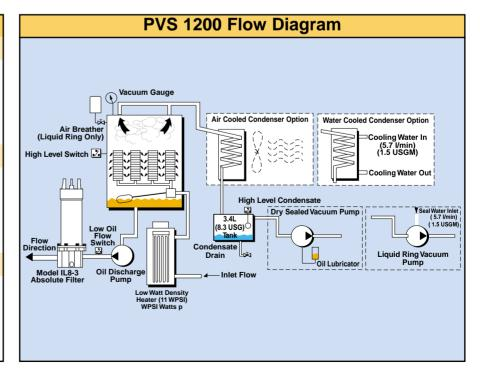
FLA (Full Load Amps):

30-48 amps

(Depending on options & voltages)



Replacement Elements PARTICULATE 2Q (2 micron) 932665Q 5Q (5 micron) 932666Q 10Q (10 micron) 932667Q 20Q (20 micron) 929927Q **DISPERSAL** Disposable 933180 (Coalescing) **Packed Tower** 933553 (Cleanable) **ECOGLASS III** 02QE 933734Q 05QE 933612Q **10QE** 933735Q 20QE 933736Q



Portable Purification Systems

PVS 1800

SPECIFICATION

Flow Rate:

113.6 l/min (30 USGM)

Height:

1651mm (65")

Width:

1016mm (40")

Length:

1829mm (72")

Weight:

772 Kg (1700 lbs)

Seal Material:

Fluorocarbon (EPR opt.)

Condensate Tank:

31.4 ltrs (8.3 USGM)

Dispersal Elements:

Minimum Operating Capacity:

68.1 ltrs (18 USG)

Vacuum (max):

846 millibar (25 In/Hg)

Viscosity (max):

108 cSt (500sus) - Disposable

460 cSt (2150 sus) - Packed **Outlet Pressure (max):**

4.1 bar (60 psi)

Ports:

2" NPTF inlet 11/2" JIC outlet

FLA (Full Load Amps):

40-65 amps @ 460 V/60hz

Replacement Elements

PARTICULATE

(2 micron) 932872Q 2Q

5Q (5 micron) 932873Q

10Q (10 micron)

932874Q 20Q (20 micron) 929875Q

DISPERSAL

Disposable

933180

(Coalescing)

Packed Tower 933553

(Cleanable)

ECOGLASS III

02QE	933734Q
05QE	933612Q
10QE	933735Q
20QE	933736Q



SPECIFICATION

Flow Rate:

170.3 l/min (45 USG)

Height:

1778mm (70")

Width:

1524mm (60")

Length:

1829mm (72")

Weight:

817 Kg (1800 lbs)

Seal Material:

Fluorocarbon (EPR opt.)

Condensate Tank:

31.4 ltrs (8.3 USG)

Dispersal Elements:

8

Minimum Operating Capacity:

68.1 ltrs (18 USG)

Vacuum (max):

846 millibar (25 ln/Hg)

Viscosity (max):

108 cSt (500sus) – Disposable

460 cSt (2150 sus) - Packed

Outlet Pressure (max):

4.1 bar (60 psi)

Ports:

3" NPTF inlet 2" NPTF outlet

FLA (Full Load Amps):

50-70 amps @ 460 V/60hz

Replacement E	lements				
PARTICULATE					
2Q (2 micron) 5Q (5 micron) 10Q (10 micron) 20Q (20 micron)	932665Q 932666Q 932667Q 929927Q				
DISPERSA	AL				
Disposable (Coalescing) Packed Tower (Cleanable)	933180 933553				
ECOGLAS	S III				
02QE 05QE 10QE 20QE	933734Q 933612Q 933735Q 933736Q				

ORDERING INFORMATION

Select the desired symbol (in the correct position) to construct a model code.										
BOX 1	BOX 2	BOX 3	BOX 4	BOX 5	BOX 6	BOX 7	BOX 8	BOX 9	BOX 10	BOX 11
	PVS	600	460	DS	D	5Q		12	AC	DFL

Day	

Seals		
Description	SYMBOL	
Fluorocarbon	None	
EPR	E8	

Box 2

Basic Assembly			
Description	SYMBOL		
Portable Purification System	PVS		

Box 3

YMBOL
185
600
1200
1800
2700

Box 4

Power Supply				
Model	Description	SYMBOL		
	220VAC, 1P, 60HZ	220		
	230VAC, 3P, 60HZ	230		
185	380VAC, 3P, 50HZ	380		
	460VAC, 3P, 60HZ	460		
	575VAC, 3P, 60HZ	550		
	230VAC, 3P, 60HZ	230		
600	380VAC, 3P, 50HZ	380		
	460VAC, 3P, 60HZ	460		
	550VAC, 3P, 60HZ	550		
1200	380VAC, 3P, 50HZ	380		
	460VAC, 3P, 60HZ	460		
	550VAC, 3P, 60HZ	550		
	380VAC, 3P, 50HZ	380		
1800	460VAC, 3P, 60HZ	460		
	550VAC, 3P, 60HZ	550		
2700	380VAC, 3P, 50HZ	380		
	460VAC, 3P, 60HZ	460		
	550VAC, 3P, 60HZ	550		

Box 5

Vacuum Pump		
Pressure Setting	SYMBOL	
Dry Sealed	DS	
Liquid Ring	LR	

Box 6

Dispersal Element		
Description	SYMBOL	
Disposable (Coalescing)	D	
Packed Tower (Cleanable – for use with viscious or highly contaminated fluids)	P	

Box 7

Degree of Filtration/Particulate Element						
Average	Average filtration ratio ß (ISO 16889) / particle size µm(c)				CODE	
2	10	75	100	200	1000	
N/A	N/A	N/A	N/A	N/A	4.5	2Q
N/A	N/A	4.5	5	6	7	5Q
N/A	6	8.5	9	10	12	10Q
6	11	17	18	20	22	20Q

Box 8

Filter Housing		
Description	SYMBOL	
80CN-2	None	
IL8 (39") Ecoglass III Upgrade	Е	
Note: IL8 option is available on 600 models, and is		

Box 9

	Heater	
Model	Description	SYMBOL
185	3 KW (1 phase)	3
700	10 KW (3 phase)	10
600	12 KW	12
000	24 KW	24
1200	24 KW	24
1800	36 KW	36
2700	48 KW	48

Box 10

Condenser		
Description	CODE	
Air Cooled	AC	
Liquid Cooled	LC	

Box 11

Options			
Description	CODE		
Pneumatic Wheels	PW		
Auto Condensate Drain	ACD		
Dirty Filter Light	DFL		
Resetable Hour Meter	RHM		
Sight Flow Indicator	SFI		
Variable Flow Circuit	VFC		
Inlet Control Valve	ICV		
CE	CE		
CSA	CSA		
Explosion Proof	EXP		